

Prices - Jun-24

	Official Cash Settlement Price			Official 3 Month Price				
Contract	Average	Low	High	*M/M Change %	Average	Low	High	"IM/IVI Change %
LME Aluminium	\$2,495.05	\$2,420.50	\$2,625.00	-2.7%	\$2,547.50	\$2,483.00	\$2,670.00	-2.4%
LME Aluminium Alloy	\$2,224.25	\$2,200.00	\$2,285.00	19.1%	\$2,224.25	\$2,200.00	\$2,285.00	19.1%
LME NASAAC	\$2,520.00	\$2,520.00	\$2,520.00	0.0%	\$2,520.00	\$2,520.00	\$2,520.00	0.0%
LME Copper	\$9,641.60	\$9,420.00	\$9,985.50	-4.8%	\$9,777.20	\$9,563.00	\$10,107.00	-4.6%
LME Lead	\$2,147.83	\$2,105.00	\$2,224.00	-3.3%	\$2,198.75	\$2,150.00	\$2,280.00	-3.2%
LME Nickel	\$17,508.25	\$16,835.00	\$19,325.00	-10.3%	\$17,779.75	\$17,130.00	\$19,575.00	-10.1%
LME Tin	\$32,228.75	\$31,375.00	\$33,150.00	-2.8%	\$32,464.75	\$31,700.00	\$33,400.00	-2.1%
LME Zinc	\$2,812.85	\$2,727.00	\$2,929.00	-4.8%	\$2,868.40	\$2,770.50	\$2,978.00	-4.3%
LME Cobalt	\$26,825.25	\$26,775.00	\$26,885.00	-2.4%	\$27,150.00	\$27,150.00	\$27,150.00	-1.8%

<sup>\*</sup> Percentage change in average price from previous month

### Warehouse stock movements (tonnes) - Jun-24

Contract	Delivered In		Delivered Out		Net	Closing
LME Aluminium	1,900	-	93,700	-	91,800	1,021,350
LME Aluminium Alloy	-	-	20	-	20	1,560
LME NASAAC	-		-		-	120
LME Copper	70,575	-	6,525		64,050	180,050
LME Lead	59,525	-	18,975		40,550	224,200
LME Nickel	12,378	-	666		11,712	95,436
LME Tin	345	-	595	-	250	4,750
LME Zinc	34,025	-	28,100		5,925	261,850
LME Cobalt	-		-		-	92
Total	178,748	-	148,581		30,167	1,789,408

#### **Monthly Warehouse Stock Movements**



© The London Metal Exchange - An HKEX Company. 10 Finsbury Square, London EC2A 1AJ

The information contained within this presentation is for illustrative and educational purposes only and should not be relied upon in making any investment decision. The past performance of any commodity, derivative or other product referred to in the presentation cannot be relied upon as a guide to its futureperformance. Whilst every effort has been made to ensure the information is up-to-date and correct, the LME cannot guarantee that it is completely accurate and free from human error. The information is published "as is" without any warranty of any kind, express or implied, as to accuracy of the information and the LME shall not be liable for any losses or damage that mayresult from use of the presentation as a consequence of any inaccuracies in, or any omissions from, the information which it may contain. The information may not be reproduced, distributed or transmitted to any other person or incorporated in any way into another publication or other material.

\_

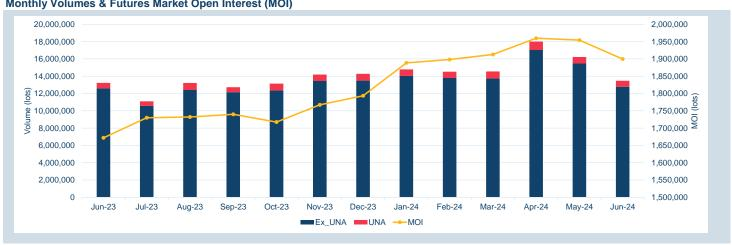


#### Volumes - Jun-24

Contract	ADV (lots)	ADV Y/Y change % *	Volume Year to date (lots)	Tonnes Year to date (millions)	Futures Market Open Interest **
Non-ferrous metals (futures, traded option	s and TAPOs)				
LME Aluminium	264,183	8.2%	36,345,410	909	755,496
LME Aluminium Alloy	6	-	213	0	-
LME NASAAC	-	-	15	0	5
LME Copper	147,375	2.2%	21,187,892	530	406,248
LME Lead	73,724	15.2%	9,650,613	241	169,972
LME Nickel	68,659	57.1%	8,545,408	51	235,258
LME Tin	5,905	14.6%	814,691	4	20,882
LME Zinc	108,124	11.9%	14,262,706	357	274,592
LME M A Futures***	271	-5.4%	42,040	1	8,923
LMEminis	-	-	-	-	-
LME Premiums					
LME Aluminium Premium Duty paid US Midwest (Platts)	-	-100.0%	-	-	240
LME Aluminium Premium Duty Paid European (Fastmarkets MB)	59	62.9%	5,840	0	1,916
Minor Metals (futures)					
LME Cobalt	-	-	440	0	185
Ferrous (futures)					
LME Steel HRC FOB China (Argus)	341	142.1%	20,790	0	1,902
LME Steel HRC N. America (Platts)	-	-	-	-	-
LME Steel Scrap CFR Turkey (Platts)	4,436	67.3%	649,525	6	21,524
LME Steel Scrap CFR India (Platts)	1	10.0%	345	0	16
LME Steel Rebar FOB Turkey (Platts)	332	52.7%	26,392	0	2,355
LME Steel Scrap CFR Taiwan (Argus)	0	-96.1%	114	0	3
LME HRC NW Europe (Argus)	-	-	-	-	-
Precious (futures)					
LME Gold	-	-	-	-	-
Total	673,415	12.0%	91,552,434	2,100	1,899,517
Total (excl. UNA)	639,071				

<sup>\*</sup>Percentage year-on-year change between current month and corresponding month in the previous year.

### Monthly Volumes & Futures Market Open Interest (MOI)



<sup>\*\*</sup>Last trading day of month

<sup>\*\*\*</sup>LME Monthly Average Futures include contracts for aluminium, aluminium alloy, NASAAC, copper, nickel, lead, tin and zinc



600

500

\$ per

200


100

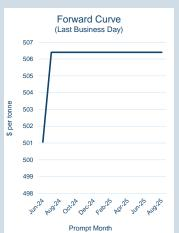
3rd Month

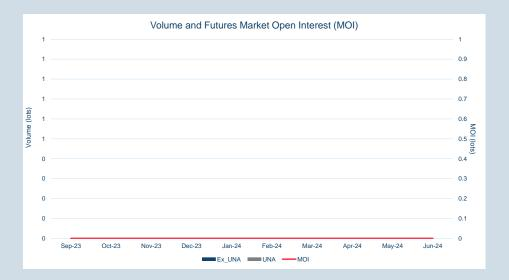
Trade Date

## **LME Alumina (Platts)**

Monthly Overview - Jun-24







Prompt Month	nd of Month - lly Settlement	Volume (inc UNA)	End of Month - MOI
Jun-24	\$ 501.05	-	-
Jul-24	\$ 506.40	-	-
Aug-24	\$ 506.40	-	-
Sep-24	\$ 506.40	-	-
Oct-24	\$ 506.40	-	-
Nov-24	\$ 506.40	-	-
Dec-24	\$ 506.40	-	-
Jan-25	\$ 506.40	-	-
Feb-25	\$ 506.40	-	-
Mar-25	\$ 506.40	-	-
Apr-25	\$ 506.40	-	-
May-25	\$ 506.40	-	-
Jun-25	\$ 506.40	-	-
Jul-25	\$ 506.40	-	-
Aug-25	\$ 506.40	-	-

			MOI (lots)		
-		0 (			1 1
Jun-24	-				
Jul-24	-				
Aug-24	-				
Sep-24	-				
Oct-24	-				
Nov-24	-				
Dec-24	-				
Jan-25	-				
Feb-25	-				
Mar-25	-				
Apr-25	-				
May-25	-				
Jun-25	-				
Jul-25	-				
Aug-25	-				
	■ Last I	Month MOI	■ End o	f Month MC	DI

I TOTIL MOTILIT	
Average	\$496.59
Minimum	\$478.00
Maximum	\$502.55

V OIUIIIC (ex UNA)	Juli-2024
Lots	-
Volume (inc UNA)	Jun-2024
Lots	-
Tonnes	-

Volume	Year To Date
Lots	-
Tonnes	_



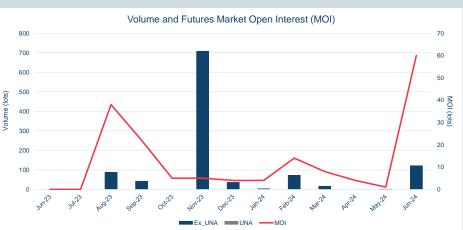
## **LME Aluminium Alloy**

### Monthly Overview - Jun-24



Cash	
Average	\$2,224.25
Minimum	\$2,200.00
Maximum	\$2,285.00

3M	
Average	\$2,224.25
Minimum	\$2,200.00
Maximum	\$2,285.00



VOIUME (ex UNA)	Jun-2024
Lots	121
Volume (inc UNA)	Jun-2024
Lots	121
Tonnes	2,420

Volume	Year To Date
Lots	213
Tonnes	4,260

Warehouse Stoc	k - Jun-24	
Delivered In		-
<b>Delivered Out</b>	-	20
Net	-	20

Warehouse Stoc	k - Yeaı	to Date
Delivered In		-
<b>Delivered Out</b>	-	300
Net	-	300

	LME Warehouse Stocks
2500	
2000	
န္ <u>ဗ</u> 1500	
1500 1000	
500	
0	
01-Jun 23	OLIBERT
0	Sum of Open Tonnage Sum of Cancelled Tonnage
	■Sum of Open Lonnage ■Sum of Cancelled Lonnage
0	
-50	
· -100	
onne	
⊢ -150 ·	
-200	<b>V</b>
-250	
S	regge magge medeter the anger of the for the top the top the top the tenth of the top
	Sum of Delivered_In Sum of Delivered_OUT Sum of Net



### **LME Aluminium**

Monthly Overview - Jun-24



Cash	
Average	\$2,495.05
Minimum	\$2,420.50
Maximum	\$2,625.00

3M	
Average	\$2,547.50
Minimum	\$2,483.00
Maximum	\$2,670.00



V OIGITIC (ex UNA)	Juli-2027
Lots	5,022,272
Volume (inc UNA)	Jun-2024
Lots	5,283,668
Tonnes	132,091,700

Volume	Year To Date
Lots	36,345,410
Tonnes	908,635,250

LME Warehouse Stocks	Wa	arehouse Stoc	k - Jun	-24
	De	elivered In		1,90
	De	elivered Out	-	93,70
	Ne	et	-	91,80
	140			31,0

Warehouse Stock	k - Year to Date
Delivered In	781,850
<b>Delivered Out</b>	- 344,025
Net	437,825

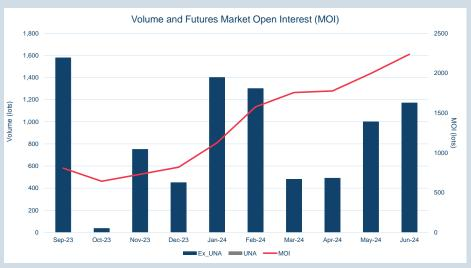
	LME Warehouse Stocks
Tonnes	1200000 1000000 1000000 1000000 1000000 1000000
Tonnes	T00000 60000 400000 100000 0 1000000 0 1000000 0 1000000
	Jun 2012 Leve 2012 East 2012 Control Mort 2014 Leve 2013 Leve 2014 Leve 201



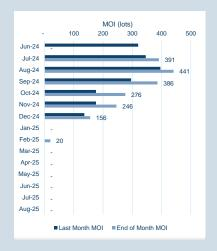
# LME Aluminium Premium Duty Paid European (Fastmarkets MB)







Prompt Month	d of Month - ly Settlement	Volume (inc UNA)	End of Month - MOI
Jun-24	\$ 337.50	-	-
Jul-24	\$ 333.00	135	391
Aug-24	\$ 333.00	135	441
Sep-24	\$ 325.50	270	386
Oct-24	\$ 314.50	300	276
Nov-24	\$ 314.50	210	246
Dec-24	\$ 314.50	60	156
Jan-25	\$ 314.50	-	-
Feb-25	\$ 314.50	60	20
Mar-25	\$ 314.50	-	-
Apr-25	\$ 314.50	-	-
May-25	\$ 314.50	-	-
Jun-25	\$ 314.50	-	-
Jul-25	\$ 314.50	-	-
Aug-25	\$ 314.50	-	-



Front Month	
Average	\$337.40
Minimum	\$335.50
Maximum	\$337.50

V OTUTTIE (ex UNA)	Juli-2024
Lots	1,170
Volume (inc UNA)	Jun-2024
Lots	1,170

Volume	Year To Date
Lots	5,840
Tonnes	146 000

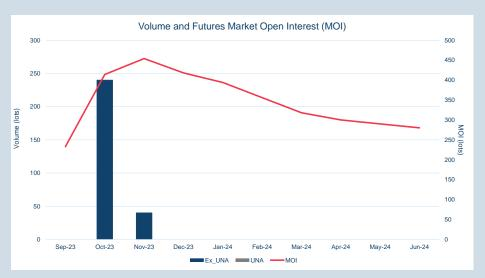


## **LME Aluminium Premium Duty paid US Midwest (Platts)**

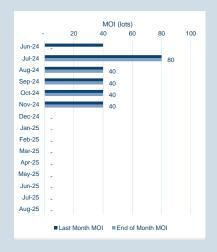
Monthly Overview - Jun-24







Prompt Month	nd of Month - ly Settlement	Volume (inc UNA)	
Jun-24	\$ 440.30	-	-
Jul-24	\$ 451.34	-	80
Aug-24	\$ 451.07	-	40
Sep-24	\$ 451.07	-	40
Oct-24	\$ 473.11	-	40
Nov-24	\$ 473.11	-	40
Dec-24	\$ 475.87	-	-
Jan-25	\$ 496.04	-	-
Feb-25	\$ 496.04	-	-
Mar-25	\$ 496.04	-	-
Apr-25	\$ 504.86	-	-
May-25	\$ 504.86	-	-
Jun-25	\$ 504.86	-	-
Jul-25	\$ 515.33	-	-
Aug-25	\$ 515.33	-	-
_			



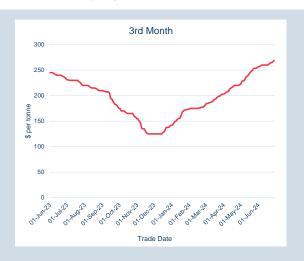
Front Month	
Average	\$440.64
Minimum	\$437.62
Maximum	\$454.15

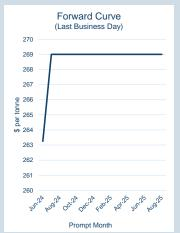
VOIUME (ex UNA)	Jun-2024
Lots	-
Volume (inc UNA)	Jun-2024
Lots	-
Tonnes	-

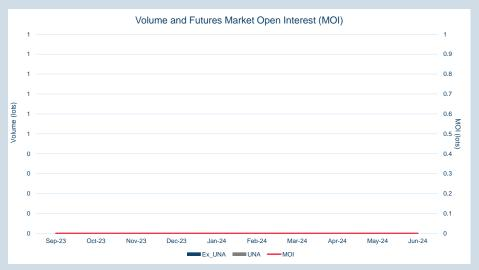
Volume	Year To Date
Lots	-
Tonnes	_



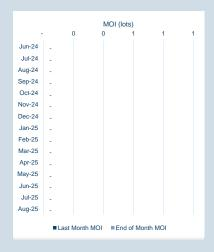
## LME Aluminium Premium Duty Unpaid European (Fastmarkets MB)







Prompt Month	nd of Month - ly Settlement	Volume (inc UNA)	End of Month - MOI
Jun-24	\$ 263.25	-	-
Jul-24	\$ 269.00	-	-
Aug-24	\$ 269.00	-	-
Sep-24	\$ 269.00	-	-
Oct-24	\$ 269.00	-	-
Nov-24	\$ 269.00	-	-
Dec-24	\$ 269.00	-	-
Jan-25	\$ 269.00	-	-
Feb-25	\$ 269.00	-	-
Mar-25	\$ 269.00	-	-
Apr-25	\$ 269.00	-	-
May-25	\$ 269.00	-	-
Jun-25	\$ 269.00	-	-
Jul-25	\$ 269.00	-	-
Aug-25	\$ 269.00	-	-



Front Month	
Average	\$261.21
Minimum	\$260.00
Maximum	\$263.25

Volume (ex UNA)	Jun-2024
Lots	-
Volume (inc UNA)	Jun-2024
Lots	-
Tonnes	-

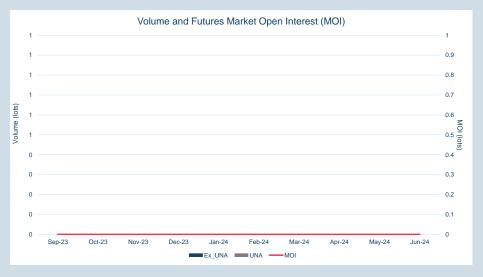
Volume	Year To Date
Lots	-
Tonnes	-



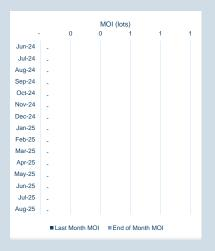
## **LME Aluminium UBC Scrap US (Argus)**







Prompt Month	nd of Month - ly Settlement	Volume (inc UNA)	End of Month - MOI
Jun-24	\$ 2,120.50	-	-
Jul-24	\$ 2,120.85	-	-
Aug-24	\$ 2,120.85	-	-
Sep-24	\$ 2,120.85	-	-
Oct-24	\$ 2,120.85	-	-
Nov-24	\$ 2,120.85	-	-
Dec-24	\$ 2,120.85	-	-
Jan-25	\$ 2,120.85	-	-
Feb-25	\$ 2,120.85	-	-
Mar-25	\$ 2,120.85	-	-
Apr-25	\$ 2,120.85	-	-
May-25	\$ 2,120.85	-	-
Jun-25	\$ 2,120.85	-	-
Jul-25	\$ 2,120.85	-	-
Aug-25	\$ 2,120.85	-	-
_			



Front Month	
Average	\$2,130.45
Minimum	\$2,094.12
Maximum	\$2,173.21

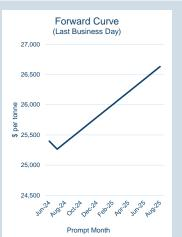
Volume (ex UNA)	Jun-2024
Lots	-
Volume (inc UNA)	Jun-2024
Volume (inc UNA) Lots	Jun-2024

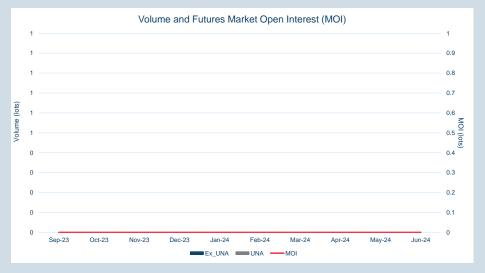
Volume	Year To Date
Lots	-
Tonnes	-



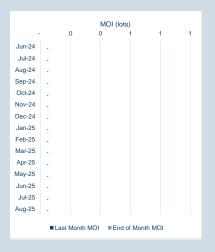








Prompt Month	nd of Month - ily Settlement	Volume (inc UNA)	End of Month - MOI
Jun-24	\$ 25,397.25	-	-
Jul-24	\$ 25,264.98	-	-
Aug-24	\$ 25,369.98	-	-
Sep-24	\$ 25,474.98	-	-
Oct-24	\$ 25,579.98	-	-
Nov-24	\$ 25,684.98	-	-
Dec-24	\$ 25,789.98	-	-
Jan-25	\$ 25,894.98	-	-
Feb-25	\$ 25,999.98	-	-
Mar-25	\$ 26,104.98	-	-
Apr-25	\$ 26,209.98	-	-
May-25	\$ 26,314.98	-	-
Jun-25	\$ 26,419.98	-	-
Jul-25	\$ 26,524.98	-	-
Aug-25	\$ 26,629.98	-	-



Front Month	
Average	\$25,454.02
Minimum	\$25,397.25
Maximum	\$25,573.62

Volume (ex UNA)	Jun-2024
Lots	-
Volume (inc UNA)	Jun-2024
-	
Lots	-

Volume	Year To Date
Lots	-
Tonnos	







Cash	
Average	\$26,825.25
Minimum	\$26,775.00
Maximum	\$26,885.00

3M	
Average	\$27,150.00
Minimum	\$27,150.00
Maximum	\$27,150.00



Lots	-
Volume (inc UNA)	Jun-2024
Late	

Lots	-
Tonnes	-

Volume	Year To Date
Lots	440
Tonnes	440

		LME Warehouse Stocks
	120 -	
	100	
Tonnes	80 60	
Ton	40	
	20	
	01-JUN-23	Chinas Charles Creeking Orderes Charles Chilesing Chinasing Charles Chinasing Charles Chinasing
		■ Sum of Open Tonnage ■ Sum of Cancelled Tonnage
	0 - -0.5 - -1 -	
Tonnes		
	-2.5	
	-3 - -3.5 -	
	-5.5 S <sup>2</sup>	eren in the state water the terms of the state the state that the state the state that the state
		Sum of Delivered_In ——Sum of Delivered_OUT ——Sum of Net

Warehouse Stock - Jun-24	
Delivered In	0
Delivered Out	0
Net	0

Warehouse Stock	k - Year to Date
Delivered In	0
<b>Delivered Out</b>	0
Net	0







Cash	
Average	\$9,641.60
Minimum	\$9,420.00
Maximum	\$9,985.50

3M	
Average	\$9,777.20
Minimum	\$9,563.00
Maximum	\$10,107.00



VOIUITIE (ex UNA)	Jun-2024
Lots	2,851,087
Volume (inc UNA)	Jun-2024
Lots	2,947,494
Tonnes	73.687.350

Volume	Year To Date
Lots	21,187,892
Tonnes	529,697,300

250000	LME Warehouse Stocks
200000	
150000	
50000	
Ormin Orming	Changing of the control of the contr
	■ Sum of Open Tonnage ■ Sum of Cancelled Tonnage
60000	<b>A</b>
40000	
9 20000 D -20000	
-40000 -60000 -80000	
nu 5053	The property of the property o
	■■ Sum of Delivered_In ■■ Sum of Delivered_OUT →— Sum of Net

Warehouse Stock - Jun-24	
Delivered In	70,575
Delivered Out	-6,525
Net	64,050

Warehouse Stock - Year to Date	
Delivered In	164,650
<b>Delivered Out</b>	-150,300
Net	14,350

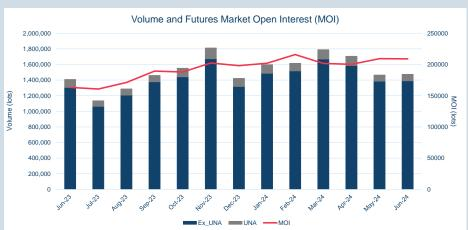






Cash	
Average	\$2,147.83
Minimum	\$2,105.00
Maximum	\$2,224.00

3M	
Average	\$2,198.75
Minimum	\$2,150.00
Maximum	\$2,280.00



VOIUME (ex UNA)	Jun-2024
Lots	1,389,448
Volume (inc UNA)	Jun-2024
Lots	1,474,474
Tonnes	36,861,850
10111100	00,001,000

Volume	Year To Date
Lots	9,650,613
Tonnes	241,265,325

LME Warehouse Stocks  300000 250000 200000  LME Warehouse Stocks  Warehouse Stock  Delivered In  Delivered Out  Net	300000 250000 200000 150000	300000 250000 200000 150000 100000	300000 250000 200000 150000		
250000 Delivered Out Net	250000 Delivered III Delivered Out Net	250000 Delivered III 200000 Net	250000 200000 150000 50000		LME Warehouse Stocks
200000 Net	200000 150000	200000 150000 100000	200000 150000 100000 50000	300000	
Net	150000 Net	150000 100000	150000 100000 50000		
		100000	50000		

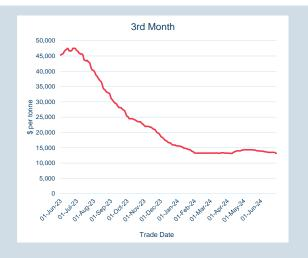
Warehouse Stock	k - Year to Date
Delivered In	299,525
<b>Delivered Out</b>	-209,225
Net	90,300

Tonnes	150000 100000 50000							
	ONJUNES ONJUNES	On Augusts On Se	or Others		Jan 2 A	or internal or Aut	24 OLWBAZA	N. Jur. 2ª
	150000							
	100000					_		
Tonnes	50000							1
	-50000							
	-100000 Jun 2023	MIZOS MARIZOS	Ser Min Oct Min	May Jay	, 284, 505 V	PP JOSA	ANT 202A MAY 2	Jun 2024
			Sum of Delivered_In	Sum of Del	ivered_OUT •	Sum of Net		



## LME Lithium Hydroxide CIF (Fastmarkets MB)

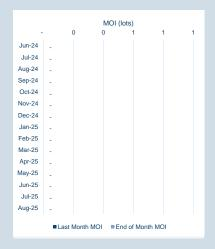
Monthly Overview - Jun-24







Prompt Month	nd of Month - ily Settlement	Volume (inc UNA)	End of Month - MOI
Jun-24	\$ 13,480.00	-	-
Jul-24	\$ 13,180.00	-	-
Aug-24	\$ 13,180.00	-	-
Sep-24	\$ 13,180.00	-	-
Oct-24	\$ 13,180.00	-	-
Nov-24	\$ 13,180.00	-	-
Dec-24	\$ 13,180.00	-	-
Jan-25	\$ 13,180.00	-	-
Feb-25	\$ 13,180.00	-	-
Mar-25	\$ 13,180.00	-	-
Apr-25	\$ 13,180.00	-	-
May-25	\$ 13,180.00	-	-
Jun-25	\$ 13,180.00	-	-
Jul-25	\$ 13,180.00	-	-
Aug-25	\$ 13,180.00	-	-
_			



Front Month	
Average	\$13,591.50
Minimum	\$13,480.00
Maximum	\$13,800.00

VOIUME (ex UNA)	Jun-2024
Lots	-
Volume (inc UNA)	Jun-2024
Lots	-
Tonnes	-

Volume	Year To Date
Lots	-
Tonnes	_

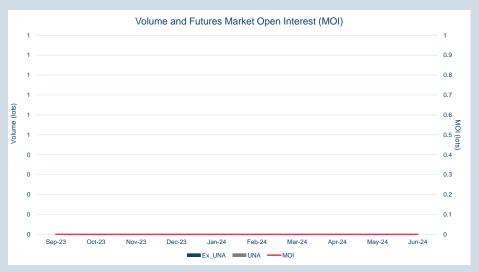


## **LME Molybdenum (Platts)**

# Monthly Overview - Jun-24







Prompt Month	d of Month - y Settlement	Volume (inc UNA)	End of Month - MOI
Jun-24	\$ 23.23	-	-
Jul-24	\$ 22.74	-	-
Aug-24	\$ 22.74	-	-
Sep-24	\$ 22.74	-	-
Oct-24	\$ 22.74	-	-
Nov-24	\$ 22.74	-	-
Dec-24	\$ 22.74	-	_
Jan-25	\$ 22.74	-	-
Feb-25	\$ 22.74	-	-
Mar-25	\$ 22.74	-	-
Apr-25	\$ 22.74	-	_
May-25	\$ 22.74	_	_
Jun-25	\$ 22.74	_	_
Jul-25	\$ 22.74	_	_
Aug-25	\$ 22.74	_	_

			MOI (lots)			
-		0 (		1	1 1	
Jun-24	-					
Jul-24	-					
Aug-24	-					
Sep-24	-					
Oct-24	-					
Nov-24	-					
Dec-24	-					
Jan-25	-					
Feb-25	-					
Mar-25	-					
Apr-25	-					
May-25	-					
Jun-25	-					
Jul-25	-					
Aug-25	-					
	Last	Month MOI	■ End of	f Month MC	DI	

Front Month	
Average	\$23.32
Minimum	\$22.95
Maximum	\$23.73

Volume (ex UNA)	Jun-2024
Lots	-
Volume (inc UNA)	Jun-2024
Volume (inc UNA) Lots	Jun-2024

Volume	Year To Date
Lots	-
Tannas	

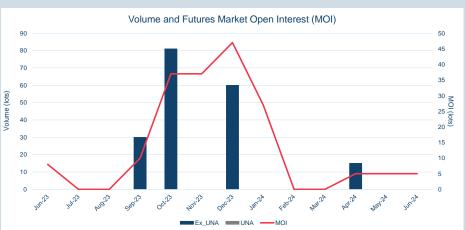






Cash	
Average	\$2,520.00
Minimum	\$2,520.00
Maximum	\$2,520.00

3M	
Average	\$2,520.00
Minimum	\$2,520.00
Maximum	\$2,520.00



Volume (ex UNA)	Jun-2024
Lots	-

Volume (inc UNA)	Jun-2024
Lots	-
Tonnes	-

Volume	Year To Date
Lots	15
Tonnes	300

LME Warehouse Stocks	
900 800 700 600 \$ 500 400 0 300 200	
100 0 01.Jun 23	On Library On Apper Company C
250 - 200 - 150 - 100 -	
9 5050100150200250	
200	Con the top the top the top top the top the top the top the

Sum of Delivered\_In Sum of Delivered\_OUT

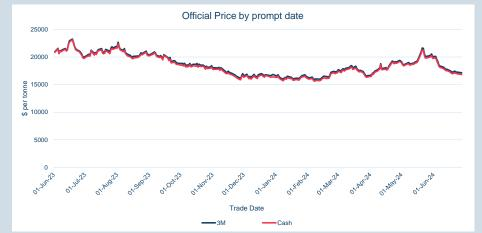
Warehouse Stock - Jun-24	
Delivered In	0
<b>Delivered Out</b>	0
Net	0

Warehouse Stock - Year to Date		
Delivered In	40	
<b>Delivered Out</b>	-740	
Net	-700	

---Sum of Net

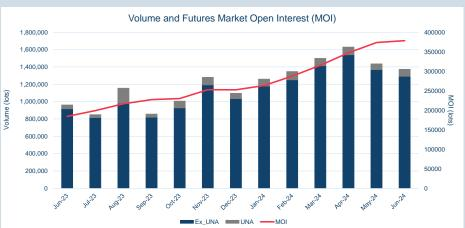






Cash	
Average	\$17,508.25
Minimum	\$16,835.00
Maximum	\$19,325.00

3M	
Average	\$17,779.75
Minimum	\$17,130.00
Maximum	\$19,575.00



Volume (ex UNA)	Jun-2024
Lots	1,290,927
Volume (inc UNA)	Jun-2024
Lots	1,373,175
Tonnes	8,239,050

Volume	Year To Date
Lots	8,545,408
Tonnes	51,272,448

	120000 —	LME Warehouse Stocks
	100000 -	
Tonnes	60000 <del>-</del>	
	20000	
	01.Jun.23	Chingly Changing Changing Changing Chinacing Chinacing Chinacing Chinacing Chinacing Chinacing Chinacing
		■Sum of Open Tonnage ■Sum of Cancelled Tonnage
	25000 —	
	20000 —	
	15000 —	
Tonnes	10000 —	
P		
	-5000	
	-10000 —	•
	Jun	the market the text of the tex
		Sum of Delivered_In Sum of Delivered_OUT -Sum of Net

Warehouse Stock - Jun-24		
Delivered In	12,378	
Delivered Out	-666	
Net	11,712	

Warehouse Stock	k - Year to Date
Delivered In	48,822
<b>Delivered Out</b>	-17,544
Net	31,278

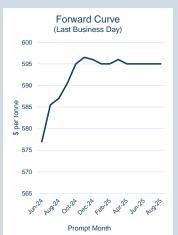


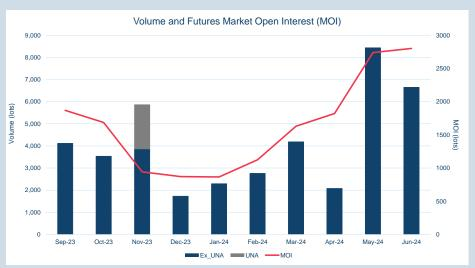
## **LME Steel Rebar FOB Turkey (Platts)**

**Tonnes** 

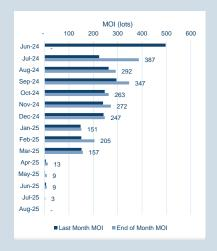
Monthly Overview - Jun-24







Prompt Month	d of Month - y Settlement	Volume (inc UNA)	End of Month - MOI
Jun-24	\$ 577.00	532	-
Jul-24	\$ 585.50	2,661	387
Aug-24	\$ 587.00	561	292
Sep-24	\$ 590.50	811	347
Oct-24	\$ 595.00	823	263
Nov-24	\$ 596.50	715	272
Dec-24	\$ 596.00	186	247
Jan-25	\$ 595.00	66	151
Feb-25	\$ 595.00	214	205
Mar-25	\$ 596.00	25	157
Apr-25	\$ 595.00	19	13
May-25	\$ 595.00	19	9
Jun-25	\$ 595.00	6	9
Jul-25	\$ 595.00	9	3
Aug-25	\$ 595.00	-	-



Front Month	
Average	\$574.65
Minimum	\$570.00
Maximum	\$578.50

VOIUME (ex UNA)	Jun-2024
Lots	6,647
Volume (inc UNA)	Jun-2024
Lots	6.647

Volume	Year To Date
Lots	26,392
Tonnes	263,920

66,470

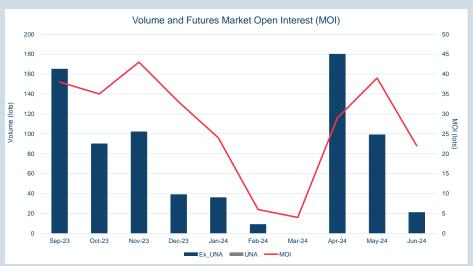


## **LME Steel Scrap CFR India (Platts)**

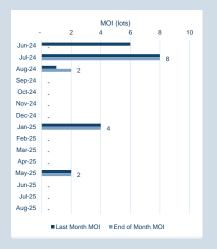
Monthly Overview - Jun-24







Prompt Month	d of Month - y Settlement	Volume (inc UNA)	End of Month - MOI
Jun-24	\$ 413.73	-	-
Jul-24	\$ 415.00	12	8
Aug-24	\$ 415.00	9	2
Sep-24	\$ 414.00	-	-
Oct-24	\$ 414.00	-	-
Nov-24	\$ 414.00	-	-
Dec-24	\$ 414.00	-	-
Jan-25	\$ 414.00	-	4
Feb-25	\$ 414.00	-	-
Mar-25	\$ 414.00	-	-
Apr-25	\$ 414.00	-	-
May-25	\$ 414.00	-	2
Jun-25	\$ 414.00	-	-
Jul-25	\$ 414.00	-	-
Aug-25	\$ 414.00	-	-



Front Month	
Average	\$417.31
Minimum	\$413.73
Maximum	\$418.00

V OTUTTIC (ex UNA)	Juli-2024
Lots	21
Volume (inc UNA)	Jun-2024
Lots	21
Tonnes	210

Volume	Year To Date
Lots	345
Tonnes	3,450

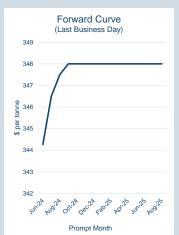


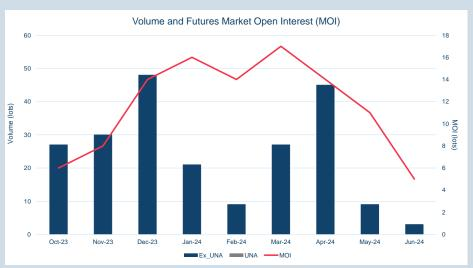
## LME Steel Scrap CFR Taiwan (Argus)

Tonnes

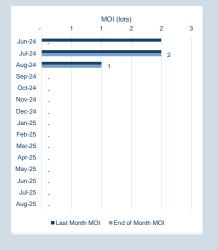
# Monthly Overview - Jun-24







Prompt Month	nd of Month - ly Settlement	Volume (inc UNA)	
Jun-24	\$ 344.26	-	-
Jul-24	\$ 346.50	-	2
Aug-24	\$ 347.50	3	1
Sep-24	\$ 348.00	-	-
Oct-24	\$ 348.00	-	-
Nov-24	\$ 348.00	-	-
Dec-24	\$ 348.00	-	-
Jan-25	\$ 348.00	-	-
Feb-25	\$ 348.00	-	-
Mar-25	\$ 348.00	-	-
Apr-25	\$ 348.00	-	-
May-25	\$ 348.00	-	-
Jun-25	\$ 348.00	-	-
Jul-25	\$ 348.00	-	-
Aug-25	\$ 348.00	-	-
Ŭ			



Front Month	
Average	\$345.44
Minimum	\$341.50
Maximum	\$351.00

TOTALLIO (CX CIVA)	Out Lot
Lots	3
Volume (inc UNA)	Jun-2024
Lots	3

Volume	Year To Date
Lots	114
Tonnes	1 140

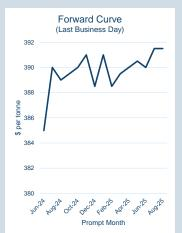
30

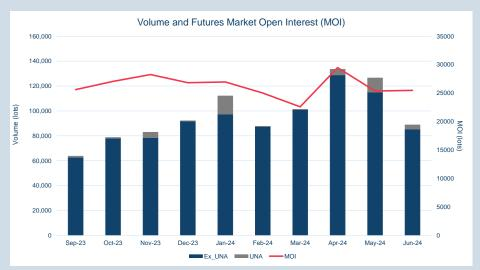


## **LME Steel Scrap CFR Turkey (Platts)**

### Monthly Overview - Jun-24







Prompt Month	d of Month - y Settlement	Volume (inc UNA)	End of Month - MOI
Jun-24	\$ 384.99	2,451	-
Jul-24	\$ 390.00	34,842	2,207
Aug-24	\$ 389.00	28,256	4,365
Sep-24	\$ 389.50	11,860	5,110
Oct-24	\$ 390.00	7,161	3,912
Nov-24	\$ 391.00	2,225	1,274
Dec-24	\$ 388.50	731	1,255
Jan-25	\$ 391.00	509	817
Feb-25	\$ 388.50	333	608
Mar-25	\$ 389.50	195	575
Apr-25	\$ 390.00	26	467
May-25	\$ 390.50	18	465
Jun-25	\$ 390.00	69	461
Jul-25	\$ 391.50	53	8
Aug-25	\$ 391.50	-	-



Front Month	
Average	\$381.90
Minimum	\$378.00
Maximum	\$384.99

VOIUME (ex UNA)	Jun-2024
Lots	85,289
Volume (inc UNA)	Jun-2024

Volume (inc UNA)	Jun-2024
Lots	88,729
Tonnes	887,290

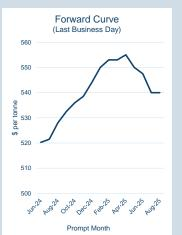
Volume	Year To Date
Lots	649,525
Tonnes	6,495,250

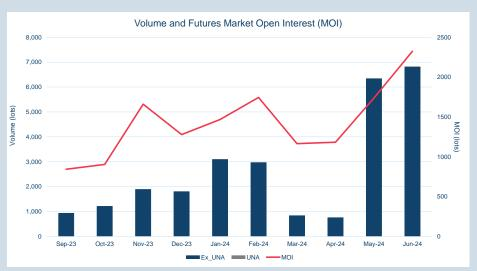


# LME Steel HRC FOB China (Argus)

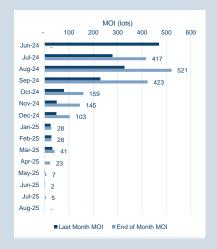
Monthly Overview - Jun-24







Prompt Month	d of Month - ly Settlement	Volume (inc UNA)	End of Month - MOI
Jun-24	\$ 520.26	369	-
Jul-24	\$ 521.50	2,372	417
Aug-24	\$ 528.00	920	521
Sep-24	\$ 532.50	1,601	423
Oct-24	\$ 536.00	594	159
Nov-24	\$ 538.50	656	145
Dec-24	\$ 544.00	106	103
Jan-25	\$ 550.00	72	28
Feb-25	\$ 553.00	-	28
Mar-25	\$ 553.00	30	41
Apr-25	\$ 555.00	70	23
May-25	\$ 550.00	10	7
Jun-25	\$ 547.50	-	2
Jul-25	\$ 540.00	10	5
Aug-25	\$ 540.00	-	-



Front Month	
Average	\$520.36
Minimum	\$513.00
Maximum	\$527.50

TOTALLIO (OX OLUT)	
Lots	6,810
Volume (inc UNA)	Jun-2024
Lots	6,810
Tonnoc	69 100

Volume	Year To Date
Lots	20,790
Tonnes	207,900

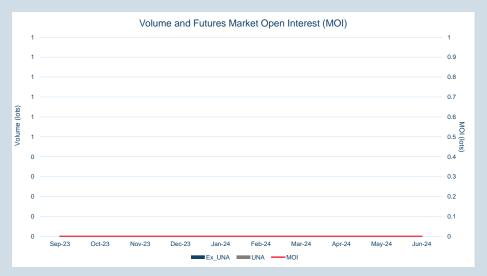


## LME Steel HRC N. America (Platts)

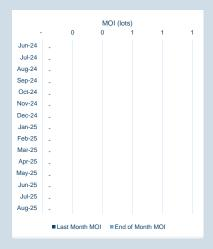
# Monthly Overview - Jun-24







Prompt Month	nd of Month - lly Settlement	Volume (inc UNA)	End of Month - MOI
Jan-00	\$ 713.42	-	-
Jan-00	\$ 679.00	-	-
Apr-01	\$ 679.00	-	-
Apr-01	\$ 679.00	-	-
May-01	\$ 679.00	-	-
Feb-02	\$ 679.00	-	-
May-02	\$ 679.00	-	-
Sep-02	\$ 679.00	-	-
Oct-04	\$ 679.00	-	-
May-05	\$ 679.00	-	-
Sep-12	\$ 679.00	-	-
Apr-17	\$ 679.00	-	-
Jul-15	\$ 679.00	-	-
Jul-09	\$ 679.00	-	-
Jan-00	\$ 679.00	-	-



Front Month	
Average	\$729.44
Minimum	\$713.42
Maximum	\$750.00

Volume (ex UNA)	Jun-2024
Lots	-
Volume (inc UNA)	Jun-2024
Volume (inc UNA) Lots	Jun-2024

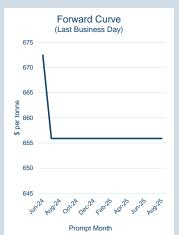
Volume	Year To Date
Lots	-
Tonnoc	

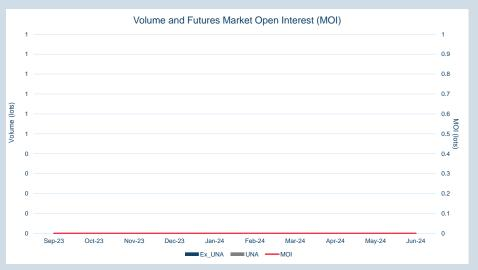


## **LME HRC NW Europe (Argus)**


Monthly Overview - Jun-24







Prompt Month	nd of Month - ly Settlement	Volume (inc UNA)	
Jun-24	\$ 672.43	-	-
Jul-24	\$ 655.90	-	-
Aug-24	\$ 655.90	-	-
Sep-24	\$ 655.90	-	-
Oct-24	\$ 655.90	-	-
Nov-24	\$ 655.90	-	-
Dec-24	\$ 655.90	-	-
Jan-25	\$ 655.90	-	-
Feb-25	\$ 655.90	-	-
Mar-25	\$ 655.90	-	-
Apr-25	\$ 655.90	-	-
May-25	\$ 655.90	-	-
Jun-25	\$ 655.90	-	-
Jul-25	\$ 655.90	-	-
Aug-25	\$ 655.90	-	-



\$681.16
\$671.85
\$692.45

Volume (ex UNA)	Jun-2024
Lots	-
Volume (inc UNA)	Jun-2024
Volume (inc UNA) Lots	Jun-2024

Volume	Year To Date
Lots	-
Tonnos	







Cash	
Average	\$32,228.75
Minimum	\$31,375.00
Maximum	\$33,150.00

3M	
Average	\$32,464.75
Minimum	\$31,700.00
Maximum	\$33,400.00

	Volume and Futures Market Open Interest (MOI)	
	180,000	30000
	160,000	25000
	140,000	
	120,000	20000
Volume (lots)	100,000	MOI (lots)
/olum	80,000	(lots)
	60,000	10000
	40,000	5000
	20,000	_
		<b>–</b> 0
	party party waste waste of the original party party bashy waste waste waste party	
	Ex_UNA ——MOI	

Volume (ex UNA)	Jun-2024
Lots	112,233
Volume (inc UNA)	Jun-2024
Volume (inc UNA) Lots	<b>Jun-2024</b> 118,103

Volume	Year To Date
Lots	814,691
Tonnes	4,073,455

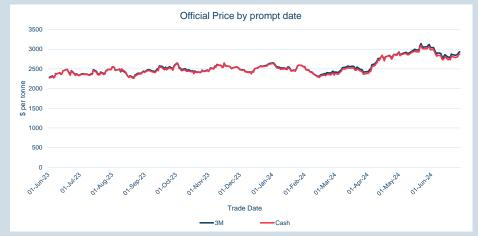
9000 9000 7000 6000 9000 4000 1000 0 0	LME Warehouse Stocks
2500 2000 1500 1000 1000 2500 1000 1000	■ Sum of Open Tonnage ■ Sum of Cancelled Tonnage
un 2023	yu ng tanggang ang ang ang ang ang ang ang ang

Warehouse Stock	k - Jun-24
Delivered In	345
<b>Delivered Out</b>	-595
Net	-250

Warehouse Stock	k - Year to Date
Delivered In	4,105
<b>Delivered Out</b>	-7,055
Net	-2,950







Cash	
Average	\$2,812.85
Minimum	\$2,727.00
Maximum	\$2,929.00

3M	
Average	\$2,868.40
Minimum	\$2,770.50
Maximum	\$2,978.00

	Volum	e and Futures Market Open Interest (MOI)	
	3,500,000	34000	00
	3,000,000	33000	00
	2,500,000	32000	
(lots)	2,000,000		
Volume (lots)	1,500,000	3000C 2900C	00 (lots)
	1,000,000	28000	30
	500,000	27000	00
	300,000	26000	00
	0	25000 12 12 12 14 14 15 15 15	00
	mily mily brilly they	Ching Maring Decig Newty Featur Mering Seking Newty Newty	
	EX_UNA —MOI		

Volume (ex UNA)	Jun-2024
Lots	2,009,988
Volume (inc UNA)	Jun-2024
Late	0.400.470
Lots	2,162,473
Tonnes	2,162,473 54,061,825

Volume	Year To Date
Lots	14,262,706
Tonnes	356.567.650

	LME Warehouse Stocks		
	0000		
	0000		
S 20	0000		
⊆	0000		
	0000		
	Librita Climita Chebra Clebras Chebras Chebras Chebras Chebras Chebras Chebras Chebras Chebras Chebras		
	■Sum of Open Tonnage ■Sum of Cancelled Tonnage		
2	0000		
1	0000		
	0000		
Tonnes	0000		
<sup>2</sup>			
	0000		
-1			
	New Jogg Printing States Contains Proceeding Proceeding Proceeding Proceeding Procedure Procedur		
	Sum of Delivered_In Sum of Delivered_OUT -Sum of Net		

Warehouse Stock - Jun-24		
Delivered In	34,025	
<b>Delivered Out</b>	-28,100	
Net	5,925	

Warehouse Stock - Year to Date	
Delivered In	175,800
<b>Delivered Out</b>	-137,175
Net	38,625